

Stock Code: 6643 TT

2024 Second Quarter Earnings Conference

www.m31tech.com

August 8th, 2024

Agenda

- Welcome
- 2Q24 Financial Results
- Outlook & Key Messages
- Q&A

- Silvia Su, Spokesperson
- Silvia Su, Spokesperson
- Scott Chang, CEO
- Scott Chang, CEO



Safe Harbor Notice

- M31's statements of its current expectations are forwardlooking statements subject to significant risks and uncertainties and actual results may differ materially from those contained in the forward-looking statements.
- Except as required by law, we undertake no obligation to update any forward-looking statement, whether as a result of new information, future events, or otherwise.



2Q24 Financial Results



2Q24 Statements of Comprehensive Income

Selected Items from Statements of Comprehensive Income

		• • • • • • • • • • • • • • • • • • •		2Q24	2Q24
(In NT\$ thousands unless otherwise noted)	2Q24	1Q24	2Q23	over 1Q24	over 2Q23
Net Revenue (US\$ thousands)	13,248	10,904	11,590	+21.5%	+14.3%
Net Revenue	429,383	342,065	347,797	+25.5%	+23.5%
Gross Margin	100%	100%	100%		
Operating Expenses	(322,648)	(339,357)	(260,462)	-4.9%	+23.9%
Operating Margin	24.9%	0.8%	25.1%	+24.1 ppt	-0.3 ppt
Net Income	109,860	42,308	98,501	+159.7%	+11.5%
Net Profit Margin	25.6%	12.4%	28.3%	+13.2 ppt	-2.7 ppt
EPS (NT Dollar)	2.64	1.02	2.38	+158.8%	+10.9%
Average Exchange Rate-USD/NTD	32.35	31.40	30.71	+3.0%	+5.3%

* Diluted weighted average outstanding shares were 41,551 units in 2Q24.

** 2Q24 net foreign exchange gain of NTD \$11,060K.

1H24 Statements of Comprehensive Income

Selected Items from Statements of Comprehensive Income

			1H24
(In NT\$ thousands unless otherwise noted)	1H24	1H23	over 1H23
Net Revenue (US\$ thousands)	24,153	21,887	+10.4%
Net Revenue	771,448	660,759	+16.8%
Gross Margin	100%	100%	
Operating Expenses	(662,005)	(528,787)	+25.2%
Operating Margin	14.2%	20.0%	-5.8 ppt
Net Income	152,168	168,575	-9.7%
Net Profit Margin	19.7%	25.5%	-5.8 ppt
EPS (NT Dollar)	3.66	4.08	-10.3%
Average Exchange Rate-USD/NTD	31.91	30.56	+4.4%

* Diluted weighted average outstanding shares were 41,550 units in 1H24.

** 1H24 net foreign exchange gain of NTD \$51,496K.

M31

2Q24 Balance Sheets

M31

0

Selected Items from Balance Sheets	2Q24		1Q24		2Q23	
(In NT\$ thousands)	Amount	%	Amount	%	Amount	%
Cash & Marketable Securities	842,022	35%	940,323	41%	1,254,658	53%
Accounts Receivable	363,123	15%	259,900	11%	198,760	8%
Other current assets	283,609	11%	276,481	12%	213,941	9%
Net PP&E	608,663	25%	582,419	25%	571,390	24%
Other non-current assets	353,553	14%	257,765	11%	140,282	6%
Total Assets	2,450,970	100%	2,316,888	100%	2,379,031	100%
Current Liabilities	485,880	20%	463,479	20%	580,709	25%
Non-current Liabilities	22,143	1%	22,825	1%	8,593	-
Total Liabilities	508,023	21%	486,304	21%	589,302	25%
Total Shareholders' Equity	1,942,947	79%	1,830,584	79%	1,789,729	75%

2Q24 Cash Flow

(In NT\$ thousands)	2Q24 6 Months Ended	1Q24 3 Months Ended	2Q23 6 Months Ended
Beginning Balance	849,121	849,121	546,776
Cash generated from operating activities	(131,347)	(141,728)	17,076
Cash used in investing activities	(152,847)	(48,727)	452,547
Cash generated from/(used in) financing activities	(4,877)	(2,118)	(1,207)
FX effects on cash held in foreign currencies	14,608	17,984	8,874
Ending Balance	574,658	674,532	1,024,066

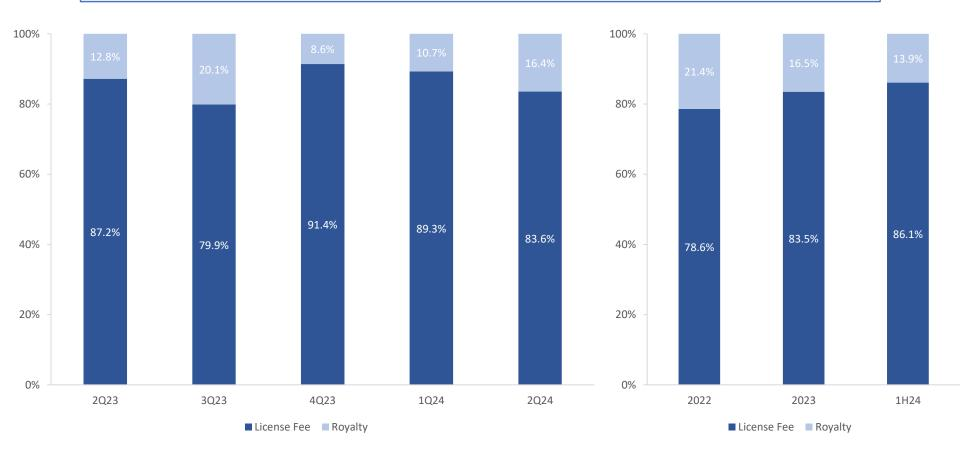


Operating Result



2Q24 Revenue by Income Source

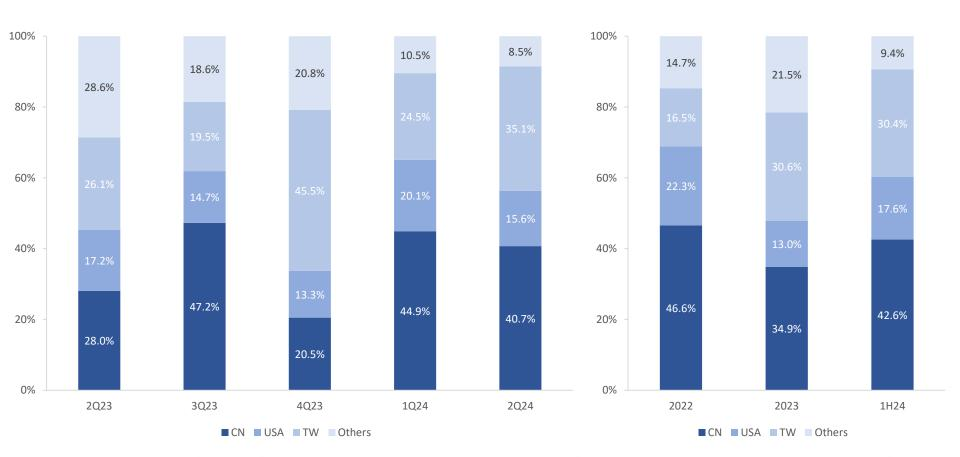
- Starting from 2022, the proportion of License Fee shows a growth trend from 78.6% to 86.1%.
- Starting from 4Q23, the proportion of Royalty shows a slight growth trend each quarter.
- In general, our License Fee proportion is higher than Royalty, with a ratio of approximately 86:14 in 1H24.





2Q24 Revenue by Region

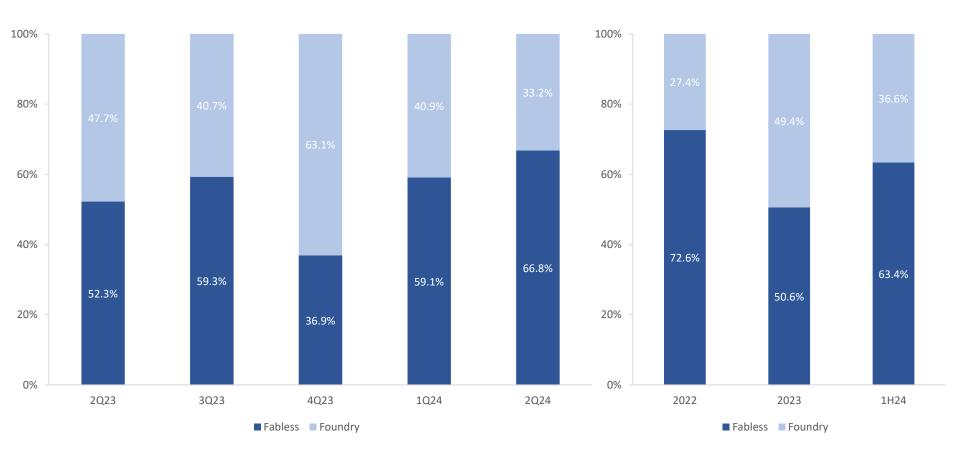
- As of 1H24, revenue from China still accounted for the majority, remaining above 40%.
- In 1H24, the combined revenue from China, Taiwan, and USA accounted for over 90% of the total revenue.





2Q24 Revenue by Customer Type

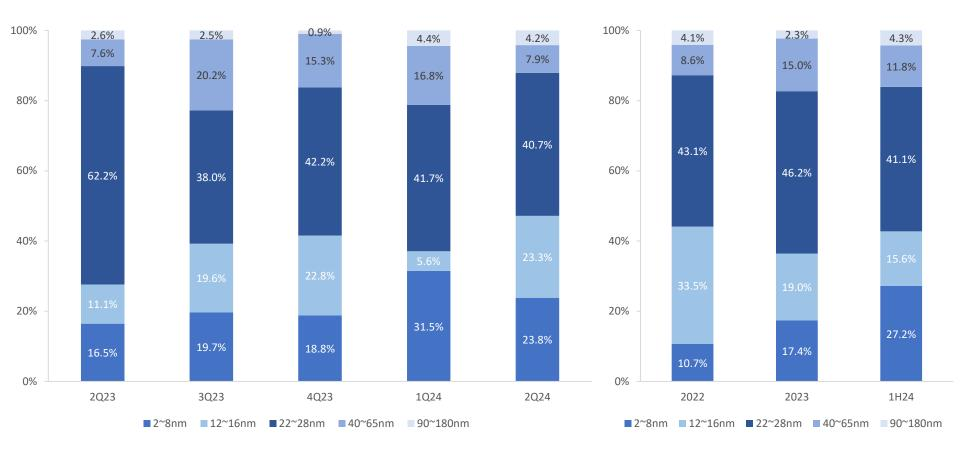
- Except for 4Q2023, revenue from fabless was slightly higher than that from foundry, accounting for over 50%.
- As of 1H24, the revenue ratio between fabless and foundry is approximately 6:4.





2Q24 Fabless License Fee by Nodes

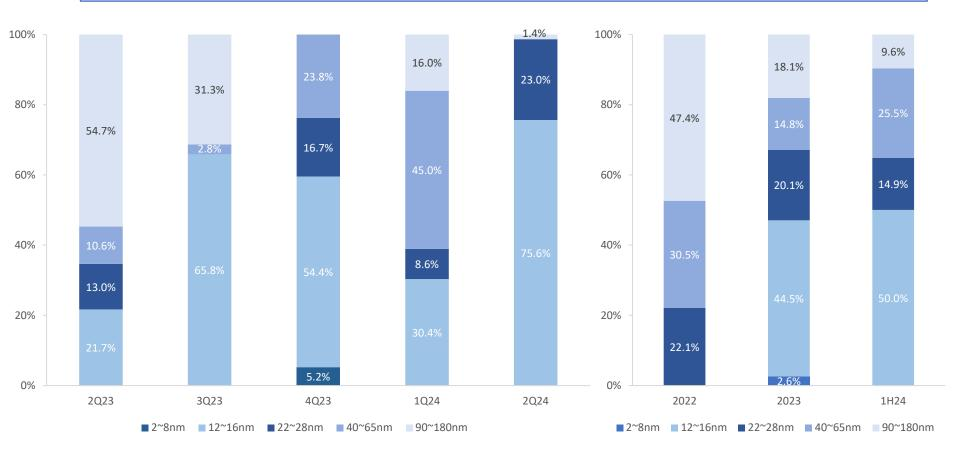
- The fabless license fee for 22-28nm has consistently remained above 40%.
- Since 2022, the fabless license fee ratio for 2-8nm has shown an upward trend, increasing from 10.7% to 27.2%.





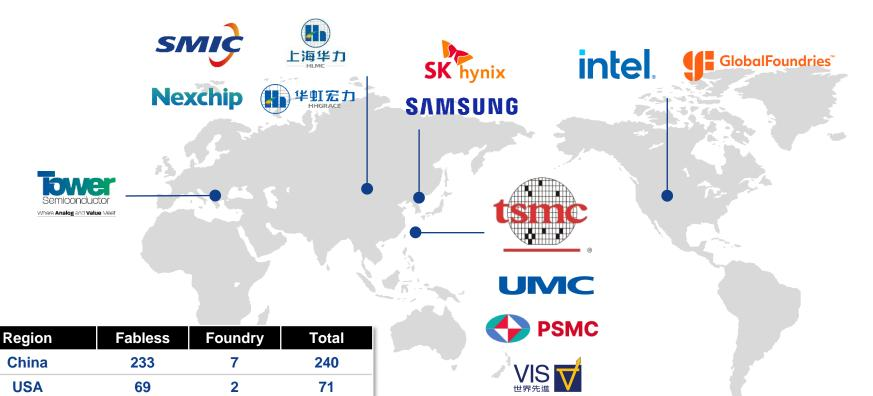
2Q24 Foundry License Fee by Nodes

- Since 2022, the foundry license fee ratio for 90-180nm has significantly declined, dropping from 47.4% to 9.6%.
- Since 2023, the foundry license fee for 12-16nm has begun to take effect, reaching a ratio of up to 50%.





M31 Customers



* Our IP solutions are adopted by leading foundries and fabless worldwide.
* Customer numbers by region and business type till 1H24.



Taiwan

Korea

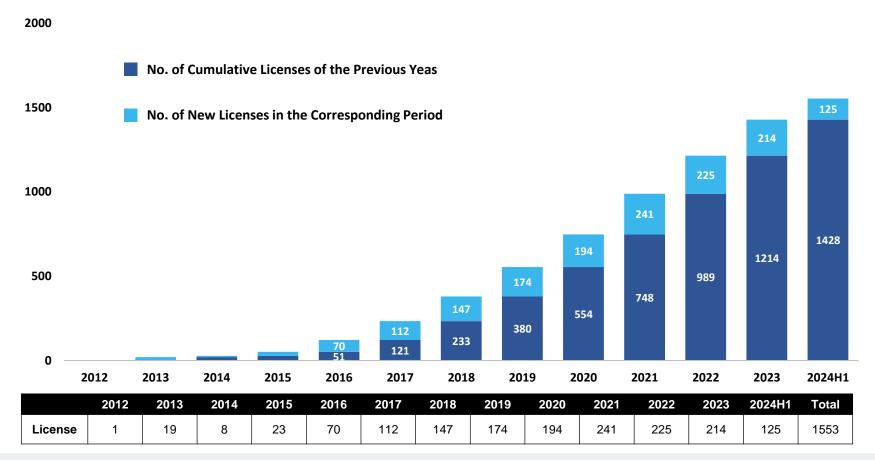
Japan

Eurasia

Others

Total

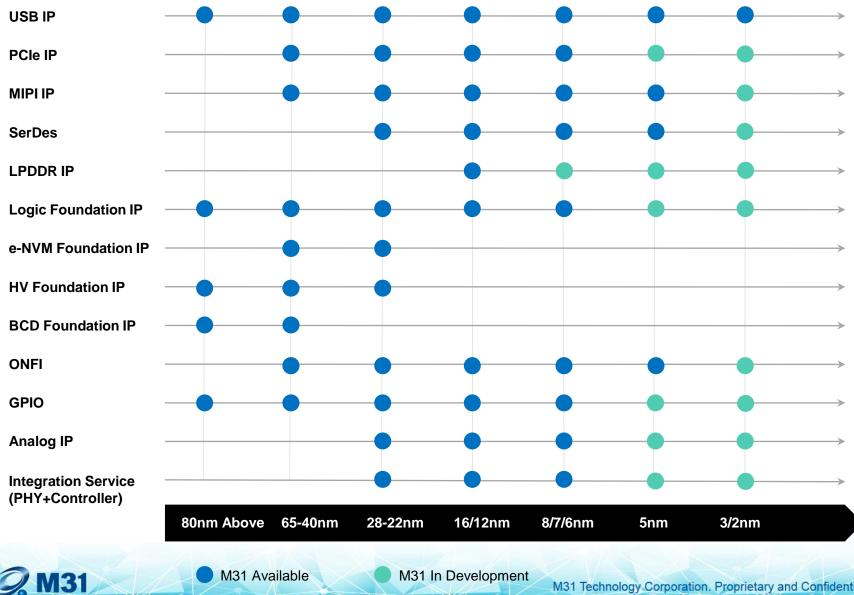
M31 Licenses



Note: Terms (including number of process platforms and licensing fees) for each technology license are set contractually. Payments are made according to set milestones, and there are no particular seasonal factors involved.



We Are Moving Forward



M31 Technology Corporation. Proprietary and Confidential

Recap of 2Q24 Operating Result

- 2Q24 revenue NT\$ 429.38 million, up 25.5% sequentially, boosted both OP Margin and Net Profit Margin from the previous quarter. After a NT\$2.00 per share stock dividend from 2023 earnings, 2Q24 EPS was diluted to NT\$2.64.
- Royalties in the second quarter are beginning to exhibit a slight upward trend thanks to improving utilization rates at overseas foundries.
- Licenses for 12/16nm, just behind the 22/28nm, have demonstrated strong growth. Nodes ≤16nm consistently contribute over 50% of total licenses.
- Benefiting from the recovery of projects in China and new orders from fabless customers in TW, there is a rising demand for IP related to advanced process technology and porting across diverse foundries' platforms.
- The M31 Board of Directors has approved the implementation of the Employee Stock Ownership Trust (ESOT) program for 2024.

M31 Future Prospects



Your IP Partner

Your Virtual Team

Thank You

www.m31tech.com

